

# **D39EX**-24 **D39PX**-24

Tier 4 Final Engine

#### **CRAWLER DOZER**

# D (5) (0)



#### **NET HORSEPOWER**

**105 HP @ 2200 rpm** 78 kW @ 2200 rpm

#### **OPERATING WEIGHT**

D39EX-24: **21,891 lb** 9930 kg D39PX-24: **22,817 lb** 10350 kg

#### **BLADE CAPACITY**

Power Angle Tilt (PAT) Dozer:
D39EX-24: 2.89 yd³ 2.21 m³
D39PX-24: 3.14 yd³ 2.40 m³

## **WALK-AROUND**



Photos may include optional equipment.

#### **NET HORSEPOWER**

**105 HP @ 2200 rpm** 78 kW @ 2200 rpm

#### **OPERATING WEIGHT**

D39EX-24: **21,891 lb** 9930 kg D39PX-24: **22,817 lb** 10350 kg

#### **BLADE CAPACITY**

Power Angle Tilt (PAT) Dozer: D39EX-24: **2.89 yd**<sup>3</sup> 2.21 m<sup>3</sup> D39PX-24: **3.14 yd**<sup>3</sup> 2.40 m<sup>3</sup>



#### **OUTSTANDING PRODUCTIVITY & FUEL ECONOMY**

Power and Economy modes:

Power mode provides full power when needed. Use Economy mode for light dozing and extra fuel economy. Precise engine and efficient hydrostatic pump control technology improves operational efficiency and lowers fuel consumption.



Photos may include optional equipment.

SAA4D95LE-7 variable flow turbocharged and aftercooled 3.26 liter diesel engine provides excellent fuel economy. This engine is EPA Tier 4 Final emissions certified.

Water Cooled Variable Flow Turbocharger uses a simple valve to provide optimum air flow under all speed and load conditions.

Komatsu Diesel Oxidation Catalyst (KDOC) and Selective Catalytic Reduction (SCR) systems reduce particulate matter and NOx using passive regeneration 100% of the time. No active or manual regeneration is required.

New Komatsu Auto Idle Shutdown helps reduce excessive idle time.

Rear view monitoring system (standard)

Advanced diagnostic system continuously monitors machine operation and vital systems to identify machine issues, assists with troubleshooting, and minimizes down time.

Single pedal can act as either brake or decelerator.

#### **Efficient Cooling System:**

- Electronically controlled, hydraulically-driven fan is manually reversible
- Rear hinged radiator guard with gas assisted lift cylinders, opens easily for cleaning
- Side-by-side coolers provide single plane to reduce chances of plugging

The KOMTRAX® telematics system is standard on Komatsu equipment with no subscription-fee's throughout the life of the machine. Using the latest wireless technology, KOMTRAX® transmits valuable information such as location, utilization, and maintenance records to a PC or smartphone app. Custom machine reports are provided for identifying machine efficiency and operating trends. KOMTRAX® also provides advanced machine troubleshooting capabilities by continuously monitoring machine health.

New Operator Identification System (standard) can be monitored through KOMTRAX

#### **Integrated ROPS cab features:**

- Large, quiet, pressurized cab
- Exceptional visibility with super slant nose design and integrated ROPS structure
- Heated air-ride seat with high capacity suspension (standard)
- Standard aux jack and (2) 12V power convertors
- Bluetooth radio and LED worklights

#### **Improved durability:**

- · Heavy-plate steel used for nose and tanks
- · Dozer frame with full steel castings
- Komatsu designed and manufactured components

**Self-adjusting idler** support provides constant and even idler tension, reducing vibration and increasing undercarriage life.

Parallel Link Undercarriage System (PLUS) provides up to double the wear life and lowers repair and maintenance costs compared to a standard undercarriage design.

**New Triple Labyrinth Final Drive** provides additional protection for the final drive floating seals.

Power Angle Tilt (PAT) dozer with manually adjustable blade pitch increases productivity in a variety of applications.

Three mounting locations for grade control masts

#### Complete operator blade control:

- Palm Command Control System (PCCS)
- Electronic Proportional Control (EPC)
- Adjustable Quick shift and Variable shift modes
- Blade angle switch
- New three blade control settings
- Up to 5 individual operator memory settings

#### **Efficient Hydrostatic Transmission with electronic control:**

- · Customizable quick shift (3 speed) settings for the operator
- Variable speed selection (20 speeds)
- Low speed matching technology (larger displacement pumps/efficient engine speed)
- HST control system reduces fuel consumption

#### Large color monitor:

- Easy-to-read and use large 7" high-resolution multi-color LCD monitor
- Ecology guidance
- Easy-to-use onboard diagnostics that don't require a laptop
- Real-time DEF monitoring so the operator can see actual DEF levels

#### **Convenient shovel holder (standard)**

### PERFORMANCE FEATURES

#### **KOMATSU NEW ENGINE TECHNOLOGIES** Komatsu's New Emission **Regulations-compliant Engine** New regulations effective in 2014 require the reduction of NOx emissions. In addition to refining the U.S. EPA Tier 4 Interim technologies, Komatsu developed a new Selective Catalytic Reduction (SCR) device in-house. Komatsu Diesel Oxidation Catalyst (KDOC) Variable flow turbocharger 3 Komastu Closed Crankcase Ventilation (KCCV) 4 SCR **Technologies Applied to New Engine** Water cooled variable flow turbocharger A newly designed variable flow turbocharger features simple and reliable technology that varies the intake airflow. Exhaust turbine wheel speed is controlled by a flow control valve that enables delivery of an optimal volume

Exhaust gas

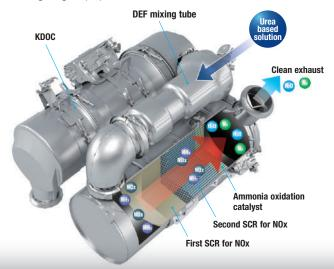
#### Heavy-duty aftertreatment system

while maintaining power and

performance.

This new system consists of a KDOC and a SCR. The SCR NOx reduction system injects the correct amount of Diesel Exhaust Fluid (DEF) at the proper rate, thereby decomposing NOx into non-toxic water (H<sub>2</sub>O) and nitrogen gas (N<sub>2</sub>).

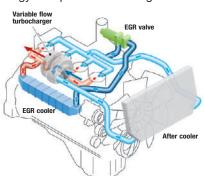
of air to the engine combustion chamber under all speed and load conditions. The result is cleaner exhaust gas



#### **Cooled Exhaust Gas Recirculation (EGR)**

Cooled EGR, a technology well-proven in existing

Komatsu engines, reduces NOx emissions. These components ensure reliable performance during the demanding work conditions of construction equipment.



## Komatsu Closed Crankcase Ventilation (KCCV)

Crankcase emissions (Blowby gas) are passed through a KCCV filter. The KCCV filter traps oil mist which is returned back to the crankcase while the gas, which is almost oil mist free, is fed back to the air intake.



## Heavy-duty High Pressure Common Rail (HPCR) fuel injection system

The system is designed to achieve an optimal injection of high-pressure fuel by means of computerized control, thereby bringing close to complete combustion to reduce Particulate Matter (PM) emissions. While this technology is already used in current engines, the new system uses higher-

pressure fuel injection, thereby reducing both PM emissions and fuel consumption over the entire engine power range.

#### Advanced electronic control system

The electronic control system performs high-speed processing of all signals from sensors installed in the vehicle and engine. This ensures total control of the equipment under all conditions. Engine condition information is displayed via an on-board network on the monitor inside the cab. Furthermore, KOMTRAX helps customers use this information to keep up with maintenance needs.

#### Redesigned combustion chamber at top of piston

The combustion chamber at the top of the piston has a new shape designed to improve combustion and further reduce NOx, PM, fuel consumption and noise.

#### **Auto Idle Shutdown Function**

Komatsu auto idle shutdown automatically shuts the engine down after idling for a set period of time to reduce unnecessary fuel consumption and exhaust emissions. The amount of time before the engine is shutdown can be easily programmed from 5 to 60 minutes.



## **PRODUCTIVITY & FUEL ECONOMY FEATURES**



The efficient HST control system can reduce fuel consumption.

## Fuel consumption reduced by up to 5%

Compared with D39EX/PX-23 in P mode

Based on typical work pattern collected via KOMTRAX

#### **Hydraulically Driven Cooling Fan**

The engine cooling fan's speed is electronically controlled. Fan speed depends on engine coolant and oil temperatures. The fan will only rotate as fast as is necessary to adequately cool the machine's fluid. This system increases fuel efficiency, reduces operating noise levels and requires less horsepower than a belt-driven fan.

#### Long Track-On-Ground and Oscillating Track Frame

Long machine track-on-ground and oscillating track frames improve stability and grading/dozing performance.

P mode is the mode designed for powerful operation and maximum production. E mode is designed for general dozing applications, providing adequate speed and power, while saving energy. For fuel reduction and energy savings, the monitor panel allows the operator to easily switch between working modes, depending on working conditions.

#### P mode (Power mode)

With P mode, the engine outputs its full power, allowing the machine to perform work requiring large production, heavy-load, and uphill work.

#### E mode (Economy mode)

With E mode, the engine outputs enough power for the work without delivering unnecessary power. This mode enables energy saving operation and is ideal on hard or rough surfaces that often cause shoe slip and work not requiring as much power, such as downhill dozing, leveling and light-load work.



#### **Moldboard PAT Dozer with Adjustable Pitch**

A high wear-resistant power angle, power tilt dozer blade with adjustable blade pitch is available on the D39EX/PX-24. The hydraulic blade tilt and angling function expands versatility and productivity in a variety of





The D39EX/PX-24 incorporates Komatsu's super-slant nose design. Komatsu's innovative design provides excellent blade visibility for improved machine control



## **CONTROL FEATURES**



#### Palm Command Control System (PCCS) Levers

Komatsu's ergonomically designed PCCS handles create an operating environment with complete operator control.

#### **PCCS**

The low-effort PCCS joystick controls all directional movements, including machine travel speed as well as counter-rotation.



## Electronic controlled hydraulic system

Electronic controlled palm commanded joystick provides precise blade control. New blade angling switch operation provides easier and predictable blade control.



#### **HST with Electronic Control**

The D39EX/PX-24 is equipped with Komatsu-designed HST that allows for Quick-Shift or variable speed selection. The HST consists of dual-path closed-circuits, with two variable displacement piston pumps and two variable displacement travel motors. Hydrostatic steering eliminates steering clutches and brakes, providing smooth, powerful turns. Fully electronic control provides complete automatic shifting and enables smooth control. Engine speed is controlled using an electronic fuel control dial.

## One-Pedal Design (Decelerator/Brake Pedal) Controls Speed, During Operation

Machine operation is simple because brake function has been integrated into the decelerator pedal. Machine travel speed can be controlled using one pedal. The pedal function can be changed by a mode selector switch.



**Decelerator mode:** The pedal modulates engine rpms and

vehicle travel speed. It can be used for all applications. **Brake mode:** The pedal modulates vehicle travel speed while maintaining high-engine speed. This mode can be helpful to maintain work-equipment speed, while using the brake function.

## WORKING ENVIRONMENT

#### Integrated ROPS (ISO 3471) Cab

The D39EX/PX-24 has an integrated ROPS (ISO 3471) cab. High rigidity and superb sealing performance sharply reduce noise and vibration for the operator and discourage dust from entering the cab. In addition, side visibility is increased because external ROPS (ISO 3471) structure and posts are not required.




#### **Comfortable Ride with Cab Damper Mounting**

The D39EX/PX-24's cab mount uses a cab damper system that provides excellent shock and vibration absorption which conventional mounting systems are unable to match. The silicon-oil-filled cab damper mount helps to isolate the cab from the machine body, suppressing vibration and providing a quiet, comfortable operating environment.

## Auxiliary Input Jack & Two DC12 Volt Electrical Outlets

By connecting an auxiliary device to this plug input, the operator can play audio from a mobile device through the machine's sound system. Two DC12 volt electrical outlets can be used as a power source for radio equipment or others. One DC24 volt cigarette lighter.

Two DC12 V electrical — outlets



#### Auxiliary input jack

#### **Comfortable Ride with Heated Operator Seat**

The operator seat has adjustable lumbar support, tilt and an electric heater. It is easy to adjust to the operator's shape and comfortable operation is possible in a variety of conditions. Also, the seat heat makes it possible to work comfortably in the winter.



#### ADDITIONAL OPERATOR CONVENIENCE EQUIPMENT

#### Rear view monitor system

On the large LCD color monitor, the operator can view, through one camera, areas directly behind the machine. This camera can be synchronized with reverse operation.





#### shutdown switch A new secondary switch has been added

Secondary engine

at the side of the front console to shut down the engine in an emergency.



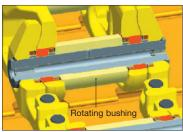
## **RELIABILITY & MAINTENANCE FEATURES**

#### **Excellent Reliability & Durability**

#### Parallel Link Undercarriage System (PLUS)

Komatsu's PLUS rotating bush design provides less downtime, longer wear, and with up to 40% lower undercarriage maintenance costs. Rotating bushings eliminate the cost and downtime for bushing turns, and strengthened rollers and links increase wear life up to two times. With PLUS, individual links can be replaced with common track tools.





#### Modular design

One of the design goals behind the creation of the D39EX/PX-24 was to manufacture a more durable machine. This was achieved by reducing component



#### Self-adjusting idler support

The self-adjusting idler support provides constant and even tension on idler guide plates, reducing noise and vibration and increasing undercarriage life.



#### **Easy Maintenance**

Planned maintenance and daily checks are the only way to ensure long service life from equipment. That's why Komatsu designed the D39EX/PX-24 with conveniently located maintenance points to make necessary inspections and maintenance quick and easy.

#### Rear, hydraulically-driven, swing-up fan

The D39EX/PX-24 utilizes a swing-up fan with a gas strut-assisted lift system to provide easy access to the (side-by-side) radiator, oil cooler and charge air cooler. The hydraulic fan has a cleaning mode which enables the fan to rotate in the reverse direction to help clear off objects that are restricting air flow.



## **TECHNOLOGY FEATURES**

#### **Large Multi-Lingual High Resolution LCD Monitor**

A large, user-friendly color monitor provides easy-tounderstand information for the operator. Excellent screen visibility is achieved with a high resolution LCD monitor that is easy to read at various angles and lighting conditions. Simple and easy-to-operate switches and function keys facilitate multi-function operations. The monitor displays data in 26 languages.



## Multi-monitor with Troubleshooting Function to Minimize Down Time

Various meters, gauges and warning functions are centrally arranged on the multi-monitor. The monitor simplifies start-up inspection and promptly warns the operator with a lamp and buzzer if any abnormalities occur. In addition,

warning indicators are displayed in 4 levels to alert the operator of potential issues. Replacement times for required PM services are also indicated.



#### **Energy Saving Operation**

#### **Ecology guidance**

In order to support efficient operation, the following four messages are displayed for fuel saving operation. These can be displayed by the operator, if desired.

- Avoid Excessive Engine Idling
- 2) Use Economy Mode to Save Fuel
- Avoid Hydraulic Relief Pressure
- 4) Avoid Over Load



Ecology gauge Ecology guidance

Fuel consumption display

#### **Ecology gauge**

To help the operator to

perform in an environmentally friendly way and minimize energy consumption, an easy-to-read "Ecology gauge" is displayed on the left of the multi-monitor screen.

#### **Fuel consumption display**

Average fuel consumption during the day is displayed and updated every 10 seconds.

#### **Ecological Operation Report for Assistance**

KOMTRAX is Komatsu's remote equipment and fleet monitoring system. Wireless technology and a secure web-based application offer the information needed to make the best possible operation and management decisions. From location, actual hours worked and fuel consumption, to maintenance monitoring, abnormality codes and load frequency, operators receive reports that are simple to read and understand. The new D39EX/PX-24 adds the following new information for fuel

consumption reduction.

- Guidance to improve fuel consumption
- Ecological operation report.
- Operating hours by operation mode (E or P mode)
- Service information for U.S. EPA Tier 4 Final (regeneration information)



# KOMATSU PARTS & SERVICE SUPPORT



## KOMATSU CARE® Program Includes:

\*The D39EX/PX-24 comes standard with complimentary factory scheduled maintenance for the first 3 years or 2,000 Hours, whichever comes first.

#### **Planned Maintenance Intervals at:**

500/1000/1500/2000 hour intervals. (250 hr. initial interval for some products) Complimentary Maintenance Interval includes: Replacement of Oils & Fluid Filters with genuine Komatsu Parts, 50-Point inspection, Komatsu Oil & Wear Analysis Sampling (KOWA) / Travel & Mileage (distance set by distributor; additional charges may apply) Komatsu CARE services are available from every Komatsu Distributor in the U.S. and Canada.

#### **Benefits of Using Komatsu CARE**

- Assurance of Proper Maintenance with OEM Parts & Service
- Increased Uptime & Efficiency
- Factory Certified Technicians Performing Work
- Cost of Ownership Savings
- Transferable Upon Resale

#### **Complimentary SCR System Maintenance**

The D39EX-24 also includes 2 factory recommended services of the Selective Catalytic Reduction (SCR) Diesel exhaust fluid (DEF) system during the first 5 years-no hour limit including:

 Factory recommended DEF tank flush and strainer cleaning at 4,500 hours and 9,000 hours

#### Komatsu CARE® - Advantage Extended Coverage

- Extended Coverage can provide peace of mind by protecting customers from unplanned expenses that effect cash flow
- Purchasing extended coverage locks-in the cost of covered parts and labor for the coverage period and helps turn these into fixed costs



\* Some exclusions apply. Please contact your Komatsu distributor for specific program details.



#### **Komatsu Parts Support**

- 24/7/365 to fulfill your parts needs
- 9 parts Distribution Centers strategically located across the U.S. and Canada
- Distributor network of more than 300 locations across U.S. and Canada to serve you
- Online part ordering through Komatsu eParts
- Remanufactured components with same-as-new warranties at a significant cost reduction



#### Komatsu Oil and Wear Analysis (KOWA)

- KOWA detects fuel dilution, coolant leaks, and measures wear metals
- Proactively maintain your equipment
- Maximize availability and performance
- Can identify potential problems before they lead to major repairs
- Reduce life cycle cost by extending component life

# KOMTRAX EQUIPMENT MONITORING



- KOMTRAX is Komatsu's remote equipment monitoring and management system
- KOMTRAX continuously monitors and records machine health and operational data
- Information such as fuel consumption, utilization, and a detailed history lowering owning and operating cost



 KOMTRAX is standard equipment on all Komatsu construction products



- Know when your machines are running or idling and make decisions that will improve your fleet utilization
- Detailed movement records ensure you know when and where your equipment is moved
- Up to date records allow you to know when maintenance is due and help you plan for future maintenance needs



- KOMTRAX data can be accessed virtually anywhere through your computer, the web or your smart phone
- Automatic alerts keep fleet managers up to date on the latest machine notifications



- Knowledge is power make informed decisions to manage your fleet better
- Knowing your idle time and fuel consumption will help maximize your machine efficiency
- Take control of your equipment
   any time, anywhere









For construction and compact equipment. For production and mining class machines.

13

## **SPECIFICATIONS**



#### ENGINE

Model4-cycle,	
Aspiration4-cycle,	
	air-to-air aftercooled
Number of cylinders	4
Bore x stroke95 n	nm x 115 mm <b>3.75" x 4.52"</b>
Piston displacement	
Governor	All-speed, electronic
Horsepower	
SAE J1995	
ISO 9249 / SAE J1349	Net 78 kW <b>105 HP</b>
Rated rpm	
Fan drive type	Hydraulic
Lubrication system	
Method	Gear pump, force lubrication
Filter	Full-flow

\*EPA Tier 4 Final emissions certified

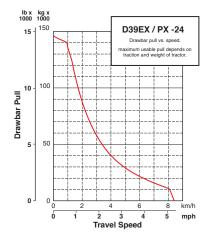


#### **HYDROSTATIC TRANSMISSION**

Dual-path, hydrostatic transmission provides infinite speed changes up to 8.5 km/h **5.3 mph**. The variable capacity travel motors allow the operator to select the optimum speed to match specific jobs. Travel control lock lever and neutral switch.

Travel speed (quick shift mode)*	Forward	Reverse
1st	0-3.4 km/h <b>0-2.1 mph</b>	0-4.1 km/h <b>0-2.5 mph</b>
2nd	0-5.6 km/h <b>0-3.5 mph</b>	0-6.5 km/h <b>0-4.0 mph</b>
3rd	0-8.5 km/h <b>0-5.3 mph</b>	0-8.5 km/h <b>0-5.3 mph</b>
Travel speed (variable mode)	Forward	Reverse
	0-8.5 km/h <b>0-5.3 mph</b>	0-8.5 km/h <b>0-5.3 mph</b>

\*Quick shift speeds are adjustable in the monitor.





#### **FINAL DRIVES**

In-shoe mounted, axial-piston-type travel motors, with integrated two-stage planetary gear reduction. Compact, in-shoe mount reduces risk of damage by debris. Bolt-on sprocket ring with triple labyrinth seal design.



#### **STEERING SYSTEM**

Palm Command Control System (PCCS) joystick control for all directional movements. Pushing the joystick forward results in forward machine travel, while pulling it back reverses the machine. Simply tilt the joystick to the left or right to make a turn. Tilting the joystick fully to the left or right activates counter-rotation.

Hydrostatic Transmission (HST) provides smooth, powerful turns. Fully electronic control enables smooth control that can be adjusted in the monitor. The PCCS utilizes shift buttons to increase and decrease speed.

Minimum turning radius\*

D39EX-24	2.2	m	87'
D39PX-24	2.4	m	94'

\*As measured by track marks on the ground at pivot turn.



#### UNDERCARRIAGE

Suspension	Rigid type
Track roller frame Monocoque,	large section, durable construction
Rollers & idlers	Lubricated track rollers

Sealed & lubricated track...Track tension easily adjusted w/grease gun

		D39EX-24	D39PX-24	D39PX-24
			Narrow	Wide
Number of track rollers (each side	)	6	6	6
Type of shoes (standard)		Single grouser	Single grouser	Single grouser
Number of shoes (each side)		39	39	39
Grouser height	mm in	47 <b>1.9"</b>	47 <b>1.9"</b>	47 <b>1.9"</b>
Shoe width (standard)	mm in	510 <b>20"</b>	635 <b>25"</b>	700 <b>27.5"</b>
Ground contact area	cm <sup>2</sup>	23919	29782	32970
	in <sup>2</sup>	3,708	4,616	5,110
Ground pressure	kPa	36.1	30.1	27.4
(with dozer, ROPS cab) (ISO 16754)	kgf/cm <sup>2</sup>	0.37	0.31	0.28
(100 107 04)	psi	5.24	4.39	3.98
Track gauge	mm ft.in	1620 <b>5'4"</b>	1810 <b>5'11"</b>	1810 <b>5'11"</b>
Length of track on ground	mm <b>ft.in</b>	2345 <b>7'8"</b>	2345 <b>7'8"</b>	2345 <b>7'8"</b>



#### SERVICE REFILL CAPACITIES

Coolant 34 ltr	9.0 U.S. gal
uel tank 190 ltr	50.2 U.S. gal
Engine oil 11 ltr	2.9 U.S. gal
Hydraulic tank 64 Itr	17 U.S. gal
Final drive (each side)	0.9 U.S. gal
Diesel Exhaust Fluid (DEF) tank10 ltr	2.6 U.S. gal



#### OPERATING WEIGHT (APPROXIMATE)

#### Tractor weight:

#### Operating weight:

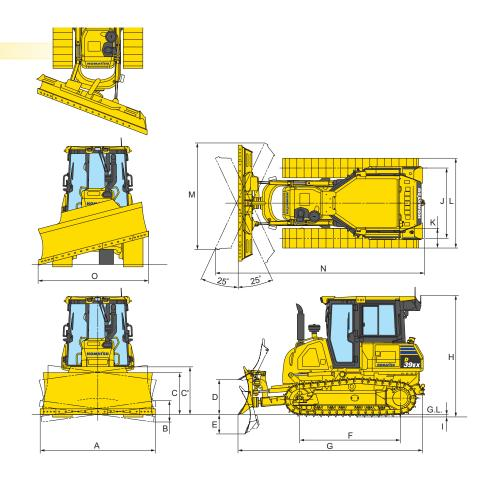
Including Power Angle Tilt dozer, ROPS cab, operator, standard equipment, rated capacity of lubricant, hydraulic control unit, coolant, and full fuel tank.

D39EX-24	.9930	kg	21,891	lb
D39PX-24	10350	kġ	22,817	lb



#### **DIMENSIONS**

	D39EX-	D39EX-24		-24
Α	2710 mm	8'11"	3250 mm	10'8"
В	365 mm	1'2"	440 mm	1'5"
С	980 mm	3'3"	910 mm	3'
C'	1120 mm	3'8"	1105 mm	3'7"
D	820 mm	2'8"	820 mm	2'8"
Е	440 mm	1'5"	440 mm	1'5"
F	2345 mm	7'8"	2345 mm	7'8"
G	4385 mm	14'5"	4385 mm	14'5"
Н	2850 mm	9'4"	2850 mm <b>9'4</b>	
1	47 mm	1.9"	47 mm	1.9"
J	1620 mm	5'4"	1810 mm	5'11"
K	460 mm	1'6"	635 mm	2'1"
L	2080 mm	6'10"	2445 mm	8'2"
M	2495 mm	8'2"	2990 mm	9'10"
Ν	4910 mm	16'1"	5020 mm	16'6"
0	2475 mm	8'1"	2940 mm	9'8"





#### HYDRAULIC SYSTEM

Closed-Center Load Sensing System (CLSS) designed for precise and responsive control, and for efficient simultaneous operation.

#### Hydraulic control unit:

All spool control valves externally mounted remote to the hydraulic tank. Piston-type hydraulic pump with capacity (discharge flow) of 99 ltr/min **26.2 U.S. gal/min** at rated engine rpm.

	Number of cylinders	Bore
Blade lift	2	75 mm <b>3"</b>
Blade tilt	1	90 mm 3.5"
Blade angle	2	80 mm 3.2"

Hydraulic oil capacity (refill):

Power angle tilt dozer ...... 64 ltr 17 U.S. gal

#### Control valves:

3-spool control valve for Power Angle Tilt dozer

#### Positions:

Blade lift	Raise, hold, lower, and float
Blade tilt	Right, hold, and left
Blade angle	Right, hold, and left

Additional control valve required for ripper

#### Positions:

Ripper lift......Raise, hold, and lower



#### DOZER EQUIPMENT

	Overall Length With Dozer* mm ft.in	Blade Capacity m³ yd³	Blade Width x Height mm ft.in	Max. Lift Above Ground mm ft.in	Max. Drop Below Ground mm ft.in	Max. Tilt Adjustment mm ft.in	Blade Angle
D39EX-24	4385 mm	2.21 m <sup>3</sup>	2710 mm x 980 mm	820 mm	440 mm	365 mm	25°
Standard Blade	<b>14'5"</b>	2.89 yd <sup>3</sup>	8'11" x 3'3"	<b>2'8"</b>	<b>1'5"</b>	<b>1'3"</b>	
D39PX-24	4385 mm	2.40 m <sup>3</sup>	3250 mm x 910 mm	820 mm	440 mm	440 mm	25°
Standard Blade	<b>14'5"</b>	<b>3.14 yd<sup>3</sup></b>	<b>10'8" x 3'</b>	<b>2'8"</b>	<b>1'5"</b>	<b>1'5"</b>	
D39PX-24	4385 mm	2.22 m <sup>3</sup>	2980 mm x 910 mm	820 mm	440 mm	405 mm	25°
Narrow Blade	<b>14'5"</b>	<b>2.90 yd</b> <sup>3</sup>	<b>9'9" x 3'</b>	<b>2'8"</b>	<b>1'5"</b>	<b>1'4"</b>	

Blade capacities are based on the recommended practice ISO 9246. Use of high-tensile-strength steel in moldboard for strengthened blade construction.

<sup>\*</sup> Including hitch



#### **STANDARD EQUIPMENT FOR BASE MACHINE\***

- Accumulator for Electric Proportional Control (EPC)
- Air cleaner, dry, double element type with caution lamp on monitor
- Air conditioner (A/C)
- Air inlet
- Alternator, 24 V/85 A
- Back-up alarm
- Batteries, large capacity 24 V/92 Ah
- Cab accessories
- $-12 \text{ V} \times 2 \text{ power supply}$
- -Cup holder
- -Rear view mirror
- -Rear view monitor system
- Bluetooth/USB compatible radio with remote AUX plug (3.5 mm)

Crankcase guard and underguard

- Decelerator/brake pedal (Single pedal)
- Electronically controlled Hydrostatic Transmission (HST) with quick-shift and variable speed settings
- Electronic monitor panel with on-board diagnostics
- Engine hood and side panels
- Engine, KOMATSU SAA4D95LE-7, gross output of 80 kW 107 HP, direct injection, water-cooled turbocharged, air-to-air aftercooler, cooled EGR, EPA Tier 4 Final and EU Stage 4 emissions certified

- Fan, hydraulic driven, electronic control
- Filler cap locks and cover locks
- Foot rest, high mounted
- Fuel pre-filter (10 micron) and fuel filter (2 micron)
- Grease gun holder
- High altitude arrangement (No fuel adjustment up to 2300 m)
- Horn
- Hydraulics for PAT dozer
- Intake pipe with precleaner
- Large high-resolution LCD LED worklights
- Lunch box holder
- Marks and plates, English
- New Operator Identification System
- Palm Command Control System (PCCS) with electronic control for travel control
- Palm Command Control System (PCCS) with EPC for blade control
- Power turn with counter rotation
- Pullhook, front
- Radiator guard grid
- Radiator reserve tank
- Real-time DEF monitoring
- Rear-hinged radiator guard
- Reverse travel speed presets

ROPS cab

Meets ISO 3471, SAE J/ISO 3471 ROPS standards, and ISO 3449 FOPS standard.

- Seat belt, 76 mm 3" retractable
- Seat, air suspension, fabric, heated, low back, headrest
- Shovel holder
- Starting motor, 24 V/4.5 kW
- Self adjusting roller
- Sprockets, bolt-on
- Sprocket inner guard
- Track roller guards, end section
- Track shoe assembly (PLUS)

  —Sealed and lubricated

  D39EX-24: 510 mm 20" single grouser shoe

  D39PX-24: 635 mm 25" single grouser shoe
- Triple labyrinth final drive
- Water separator

Dozer assembly and rear-mounted equipment are not included in base machine price.



#### **OPTIONAL EQUIPMENT**

- Dozer assembly
- Hitch
- Hydraulics for rear equipment
- Track roller guard, full length

#### Multi-shank ripper (for D39EX only)

Weight	470 kg	1,036 lb
Beam length	. 1569	mm 62"
Maximum lift above ground	389	mm 15"
Maximum digging depth	336	mm 13"
Number of shanks		3

■ 700 mm 27.5" single grouser (PX)(PLUS)



#### ALLIED MANUFACTURER'S ATTACHMENTS (SHIPPED LOOSE)

- Guarding Komatsu (Ken Garner)
- Front sweeps 229 kg **584 lb**
- Hinged cab side screens 44 kg **97 lb**
- Hinged cab rear screen 43 kg **95 lb**
- Rear A/C guard (requires front sweep)
  61 kg **134 lb**
- Poly panel door inserts 41 kg **91 lb**

Hydraulic winch - Allied H4AT 685 kg 1,510 lb







AESS901-03

©2021 Komatsu America Corp.

Printed in USA

AD03(POD)

03/21 (EV-1)

## **KOMATSU®**

Note: All comparisons and claims of improved performance made herein are made with respect to the prior Komatsu model unless otherwise specifically stated.

www.komatsuamerica.com

Komatsu America Corp. is an authorized licensee of Komatsu Ltd.

Materials and specifications are subject to change without notice

AX® and KOMTRAX Plus® are registered trademarks of Komatsu Ltd.

KOMATSU<sup>®</sup>, Komatsu Care<sup>®</sup>, KOMTRAX<sup>®</sup> and KOMTRAX Plus<sup>®</sup> are registered trademarks of Komatsu Ltd. All other trademarks and service marks used herein are the property of Komatsu Ltd., Komatsu America Corp. or their respective owners or licensees.